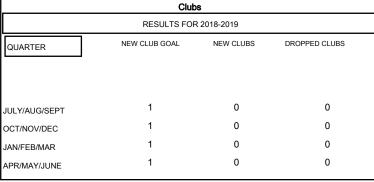


## MONTHLY MEMBERSHIP PROGRESS REPORT

District 25 G

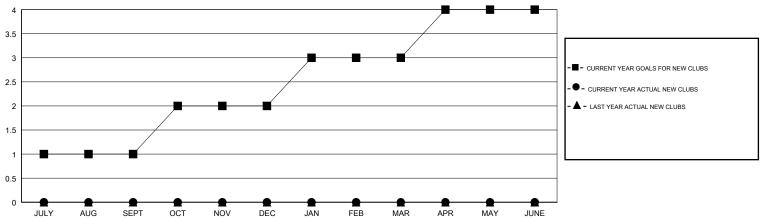
Results as of: 08/31/2018

## GMT: STEVE ANTON LOCATION INDIANA GMT CA Clubs Members RESULTS FOR 2018-2019 RESULTS FOR 2018-2019

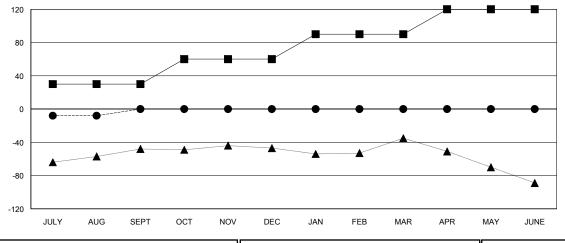


Members					
RESULTS FOR 2018-2019					
QUARTER	MEMBER GROWTH NET GOAL	MEMBER GROWTH ACTUAL	DROPPED MEMBERS ACTUAL (including transfers)		
JULY/AUG/SEPT	30	11	17		
OCT/NOV/DEC	30	0	0		
JAN/FEB/MAR	30	0	0		
APR/MAY/JUNE	30	0	0		

## GOALS AND ACTUAL NEW CLUBS CUMULATIVE







- MEMBER GROWTH NET GOAL	
- MEMBER GROWTH ACTUAL	
- LAST YEAR MEMBERSHIP ACTUAL	

DROPPED CLUBS: 0	
DROPPED MEMBERS	
DECEASED	5
CLUB CANCELLED	0
OTHER	12
TOTAL	17

5 CLUBS OF 51 ADDED 1 OR MORE	ı
NEW MEMBERS	ı
	ı
	ı
	ı
	1

MALE FEMALE	1,022 (70.92%) 419 (29.08%)			
Women Percentage Fiscal Year Goal: 20%				
TOTAL FAMILY UNIT N	MEMBERS			

**GENDER DISTRIBUTION** 

328

167